

SCHOOL PERFORMANCE FACT SHEET CALENDAR YEARS 2018 & 2019

EKG INTERPRETATION – 20 HOURS

On-time Completion Rates (Graduation Rates)

Includes data for the two calendar years prior to reporting

Calendar Year	Number of Students Who Began the Program	Students Available for Graduation	Number of On- Time Graduates	On-Time Completion Rate
2018	4	4	4	100%
2019	5	5	5	100%

Student's Initials	: Date:
Initial only after	you have had sufficient time to read and understand the information.

Job Placement Rates (includes data for the two calendar years prior to reporting)

Calendar Year	Number of Students Who Began Program	Number of Graduates	Graduates Available for Employment	Graduates Employed in the Field	Placement Rate % Employed in the Field
2018	4	4	4	3	75%
2019	5	5	5	3	60%

You may obtain from the institution a list of the employment positions determined to be in the field for which a student received education and training. Further information on this and the calculation of job placement rates can be addressed to the School Director.

Gainfully Employed Categories (includes data for the two calendar years prior to reporting) Part-Time vs. Full-Time Employment

Calendar Year	Graduates Employed in the Field 20-29 Hours Per Week	Graduates Employed in the Field at Least 30 Hours Per Week	Total Graduates Employed in the Field
2018	0	3	3
2019	0	3	3

Single Position vs. Concurrent Aggregated Position

Calendar Year	Graduates Employed in the Field in a Single Position	Graduates Employed in the Field in Concurrent Aggregated Positions	Total Graduates Employed in the Field
2018	3	0	3
2019	3	0	3

Updated August 26, 2021



Self-Employed / Freelance Positions

Calendar Year	Graduates Employed who are Self-Employed or Working Freelance	Total Graduates Employed in the Field
2018	0	3
2019	0	3

Institutional Employment

Calendar Year	Graduates Employed in the Field who are Employed by the Institution, an Employer Owned by the Institution, or an Employer who Shares Ownership with the Institution	Total Graduates Employed in the Field
2018	0	3
2019	0	3

Student's Initials	Date:
Initial only after	you have had sufficient time to read and understand the information.

Salary and Wage Information (includes data for the two calendar years prior to reporting)

Annual salary and wages reported for graduates employed in the field

Calendar Year	Graduates Available for Employment	Graduates Employed in the Field	\$15,000 - \$20,000	\$20,001 - \$25,000	\$25,001 – \$30,000	\$30,001 - \$35,000	No Salary Information Reported
2018	4	3		0	1	0	2
2019	5	3	0	0	0	0	3

A list of sources used to substantiate salary disclosures is available from the school. More detailed information can be obtained from the Director's Office.

Student's Initials:	Date:		
Initial only after you have had		d understand the in	ormation.
	Cost of Education	onal Program	
Total charges for the program incurred if the program is not		-time in 2019: <u>\$575</u>	. Additional charges may be
Total charges for the program incurred if the program is not	, ,	-time in 2018: <u>\$575</u>	. Additional charges may be
Student's Initials: Initial only after you have had			ormation.



Date

Date

Federal Student Loan Debt

Students at L. A. Vocational Institute are not eligible for federal student loans. This institution does not meet the U.S. Department of Education criteria that would allow its students to participate in federal student aid programs.

Student's Initials: ______ Date: _____ Initial only after you have had sufficient time to read and understand the information.

This fact sheet is filed with the Bureau for Private Postsecondary Education. Regardless of any information you may have relating to completion rates, placement rates, starting salaries, or license exam passage rates, this fact sheet contains the information as calculated pursuant to state law.

Any questions a student may have regarding this fact sheet that have not been satisfactorily answered by the institution may be directed to the Bureau for Private Postsecondary Education at 2535 Capitol Oaks Drive, Suite 400, Sacramento, CA 95833, www.bppe.ca.gov, toll-free telephone number (888) 370-7589 or by fax (916) 263-1897.

Student Name (Print)

Student Signature

School Official



Definitions

- "Number of Students Who Began the Program" means the number of students who began a program who
 were scheduled to complete the program within 100% of the published program length within the reporting
 calendar year and excludes all students who cancelled during the cancellation period.
- "Students Available for Graduation" is the number of students who began the program minus the number of students who have died, been incarcerated, or been called to active military duty.
- "Number of On-time Graduates" is the number of students who completed the program within 100% of the published program length within the reporting calendar year.
- "On-time Completion Rate" is the number of on-time graduates divided by the number of students available for graduation.
- "150% Graduates" is the number of students who completed the program within 150% of the program length (includes on-time graduates).
- "150% Completion Rate" is the number of students who completed the program in the reported calendar year within 150% of the published program length, including on-time graduates, divided by the number of students available for graduation.
- "Graduates Available for Employment" means the number of graduates minus the number of graduates unavailable for employment.
- "Graduates Unavailable for Employment" means the graduates who, after graduation, die, become incarcerated, are called to active military duty, are international students that leave the United States or do not have a visa allowing employment in the United States, or are continuing their education in an accredited or bureau-approved postsecondary institution.
- "Graduates Employed in the Field" means graduates who beginning within six months after a student completes the applicable educational program are gainfully employed, whose employment has been reported, and for whom the institution has documented verification of employment. For occupations for which the state requires passing an examination, the six months period begins after the announcement of the examination results for the first examination available after a student completes an applicable educational program.
- "Placement Rate Employed in the Field" is calculated by dividing the number of graduates gainfully employed in the field by the number of graduates available for employment.
- "Number of Graduates Taking Exam" is the number of graduates who took the first available exam in the reported calendar year.
- First Available Exam Date" is the date for the first available exam after a student completed a program.
- "Passage Rate" is calculated by dividing the number of graduates who passed the exam by the number of graduates who took the reported licensing exam.
- "Number Who Passed First Available Exam" is the number of graduates who took and passed the first available licensing exam after completing the program.
- "Salary" is as reported by graduate or graduate's employer.
- "No Salary Information Reported" is the number of graduates for whom, after making reasonable attempts, the school was not able to obtain salary information.



STUDENTS RIGHT TO CANCEL

You have the right to cancel the enrollment agreement and obtain a refund. The institution, for all students, without penalty or obligation shall refund 100 percent of the amount paid for institutional charges, less a reasonable deposit or application fee not to exceed two hundred fifty dollars (\$250), if the notice of cancellation is made through attendance at the first class session, or the seventh day after enrollment, whichever is later. Cancellation shall occur when you give written notice of cancellation at the address of the Institution shown on the top of this Agreement by mail or hand delivery. The written notice of cancellation, if sent by mail, is effective when deposited in the mail properly addressed with postage prepaid. The written notice of cancellation need not take any particular form and, however expressed, it is effective if it shows that you are no longer wish to be bound by this Agreement.



SCHOOL PERFORMANCE FACT SHEET CALENDAR YEARS 2018 & 2019

MEDICAL ASSISTANT – 720 HOURS

On-time Completion Rates (Graduation Rates)

Includes data for the two calendar years prior to reporting

Calendar Year	Number of Students Who Began the Program	Students Available for Graduation	Number of On- Time Graduates	On-Time Completion Rate
2018	7	7	6	86%
2019	5	5	5	100%

Student's Initials:	Date:
Initial only after yo	u have had sufficient time to read and understand the information.

Job Placement Rates (includes data for the two calendar years prior to reporting)

Calendar Year	Number of Students Who Began Program	Number of Graduates	Graduates Available for Employment	Graduates Employed in the Field	Placement Rate % Employed in the Field
2018	7	6	6	6	100%
2019	5	5	5	5	100%

You may obtain from the institution a list of the employment positions determined to be in the field for which a student received education and training. Further information on this and the calculation of job placement rates can be addressed to the School Director.

<u>Gainfully Employed Categories (includes data for the two calendar years prior to reporting)</u> Part-Time vs. Full-Time Employment

Calendar Year	Graduates Employed in the Field 20-29 Hours Per Week	Graduates Employed in the Field at Least 30 Hours Per Week	Total Graduates Employed in the Field
2018	0	6	6
2019	0	5	5

Single Position vs. Concurrent Aggregated Position

Calendar Year	Graduates Employed in the Field in a Single Position	Graduates Employed in the Field in Concurrent Aggregated Positions	Total Graduates Employed in the Field
2018	6	0	6
2019	5	0	5

Updated August 26, 2021



Self-Employed / Freelance Positions

Calendar Year	Graduates Employed who are Self-Employed or Working Freelance	Total Graduates Employed in the Field
2018	0	6
2019	0	5

Institutional Employment

		Graduates Employed in the Field who are Employed	
		by the Institution, an Employer Owned by the	
		Institution, or an Employer who Shares Ownership	Total Graduates
	Calendar Year	with the Institution	Employed in the Field
	2018	0	6
ſ	2019	0	5

Student's Initials:	Date:
Initial only after yo	ou have had sufficient time to read and understand the information.

Salary and Wage Information (includes data for the two calendar years prior to reporting)

Annual salary and wages reported for graduates employed in the field

Calendar Year	Graduates Available for Employment	Graduates Employed in the Field	\$15,000 - \$20,000	\$20,001 - \$25,000	\$25,001 – \$30,000	\$30,001 - \$35,000	No Salary Information Reported
2018	6	6	0	0	3	0	3
2019	5	5	0	2	1	0	2

A list of sources used to substantiate salary disclosures is available from the school. More detailed information can be obtained from the Director's Office.

Student's Initials:	Date:
Initial only after you	ave had sufficient time to read and understand the information

Cost of Educational Program

Total charges for the program for students completing on-time in **2019**: **§5575**. Additional charges may be incurred if the program is not completed on time.

Total charges for the program for students completing on-time in **2018**: **\$5575**. Additional charges may be incurred if the program is not completed on time.

Student's Initials:	Date:	
Initial only after you	have had sufficient time to read and understand the information	on.



Federal Student Loan Debt

Students at L. A. Vocational Institute are not eligible for federal student loans. This institution does not meet the U.S. Department of Education criteria that would allow its students to participate in federal student aid programs.

Student's Initials: ______ Date: ______ Date: ______ Initial only after you have had sufficient time to read and understand the information

This fact sheet is filed with the Bureau for Private Postsecondary Education. Regardless of any information you may have relating to completion rates, placement rates, starting salaries, or license exam passage rates, this fact sheet contains the information as calculated pursuant to state law.

Any questions a student may have regarding this fact sheet that have not been satisfactorily answered by the institution may be directed to the Bureau for Private Postsecondary Education at 2535 Capitol Oaks Drive, Suite 400, Sacramento, CA 95833, www.bppe.ca.gov, toll-free telephone number (888) 370-7589 or by fax (916) 263-1897.

Student Name (Print)	
Student Signature	 Date
School Official	



Definitions

- "Number of Students Who Began the Program" means the number of students who began a program who
 were scheduled to complete the program within 100% of the published program length within the reporting
 calendar year and excludes all students who cancelled during the cancellation period.
- "Students Available for Graduation" is the number of students who began the program minus the number of students who have died, been incarcerated, or been called to active military duty.
- "Number of On-time Graduates" is the number of students who completed the program within 100% of the published program length within the reporting calendar year.
- "On-time Completion Rate" is the number of on-time graduates divided by the number of students available for graduation.
- "150% Graduates" is the number of students who completed the program within 150% of the program length (includes on-time graduates).
- "150% Completion Rate" is the number of students who completed the program in the reported calendar year within 150% of the published program length, including on-time graduates, divided by the number of students available for graduation.
- "Graduates Available for Employment" means the number of graduates minus the number of graduates unavailable for employment.
- "Graduates Unavailable for Employment" means the graduates who, after graduation, die, become incarcerated, are called to active military duty, are international students that leave the United States or do not have a visa allowing employment in the United States, or are continuing their education in an accredited or bureau-approved postsecondary institution.
- "Graduates Employed in the Field" means graduates who beginning within six months after a student completes the applicable educational program are gainfully employed, whose employment has been reported, and for whom the institution has documented verification of employment. For occupations for which the state requires passing an examination, the six months period begins after the announcement of the examination results for the first examination available after a student completes an applicable educational program.
- "Placement Rate Employed in the Field" is calculated by dividing the number of graduates gainfully employed in the field by the number of graduates available for employment.
- "Number of Graduates Taking Exam" is the number of graduates who took the first available exam in the reported calendar year.
- First Available Exam Date" is the date for the first available exam after a student completed a program.
- "Passage Rate" is calculated by dividing the number of graduates who passed the exam by the number of graduates who took the reported licensing exam.
- "Number Who Passed First Available Exam" is the number of graduates who took and passed the first available licensing exam after completing the program.
- "Salary" is as reported by graduate or graduate's employer.
- "No Salary Information Reported" is the number of graduates for whom, after making reasonable attempts, the school was not able to obtain salary information.



STUDENTS RIGHT TO CANCEL

You have the right to cancel the enrollment agreement and obtain a refund. The institution, for all students, without penalty or obligation shall refund 100 percent of the amount paid for institutional charges, less a reasonable deposit or application fee not to exceed two hundred fifty dollars (\$250), if the notice of cancellation is made through attendance at the first class session, or the seventh day after enrollment, whichever is later. Cancellation shall occur when you give written notice of cancellation at the address of the Institution shown on the top of this Agreement by mail or hand delivery. The written notice of cancellation, if sent by mail, is effective when deposited in the mail properly addressed with postage prepaid. The written notice of cancellation need not take any particular form and, however expressed, it is effective if it shows that you are no longer wish to be bound by this Agreement.



SCHOOL PERFORMANCE FACT SHEET CALENDAR YEARS 2018 & 2019

PHLEBOTOMY TECHNICIAN - 100 HOURS

On-time Completion Rates (Graduation Rates)

Includes data for the two calendar years prior to reporting

Calendar Year	Number of Students Who Began the Program	Students Available for Graduation	Number of On- Time Graduates	On-Time Completion Rate
2018	192	192	177	92%
2019	202	202	189	94%

Student's Initials	: Date:
Initial only after	you have had sufficient time to read and understand the information.

Job Placement Rates (includes data for the two calendar years prior to reporting)

Calendar Year	Number of Students Who Began Program	Number of Graduates	Graduates Available for Employment	Graduates Employed in the Field	Placement Rate % Employed in the Field
2018	192	177	177	137	77%
2019	202	189	189	148	78%

You may obtain from the institution a list of the employment positions determined to be in the field for which a student received education and training. Further information on this and the calculation of job placement rates can be addressed to the School Director.

<u>Gainfully Employed Categories (includes data for the two calendar years prior to reporting)</u> Part-Time vs. Full-Time Employment

Calendar Year	Graduates Employed in the Field 20-29 Hours Per Week	Graduates Employed in the Field at Least 30 Hours Per Week	Total Graduates Employed in the Field
2018	0	137	137
2019	0	148	148

Single Position vs. Concurrent Aggregated Position

Calendar Year	Graduates Employed in the Field in a Single Position	Graduates Employed in the Field in Concurrent Aggregated Positions	Total Graduates Employed in the Field
2018	137	0	137
2019	148	0	148

Updated August 26, 2021



Self-Employed / Freelance Positions

Calendar Year	Graduates Employed who are Self-Employed or Working Freelance	Total Graduates Employed in the Field
2018	0	137
2019	0	148

Institutional Employment

Graduates Employed in the Field who are Employed by the Institution, an Employer Owned by the Institution, or an Employer who Shares Ownership Calendar Year with the Institution		Total Graduates Employed in the Field
2018	0	137
2019	0	148

Student's Initia	s: Date:
Initial only after	you have had sufficient time to read and understand the information.

License Examination Passage Rates (includes data for the two calendar years prior to reporting)

Calendar Year	Number of Graduates in Calendar Year	Number of Graduates Taking Exam	Number Who Passed First Available Exam	Number Who Failed First Available Exam	Passage Rate
2018	177	177	177	0	100%
2019	189	189	180	9	95%

Licensure examination passage data is not available from the state agency administering the examination. We are unable to collect date from 0 graduates.

Student's Initials:	 Date:	

Initial only after you have had sufficient time to read and understand the information.

Salary and Wage Information (includes data for the two calendar years prior to reporting)

Annual salary and wages reported for graduates employed in the field

Calendar Year	Graduates Available for Employment	Graduates Employed in the Field	\$15,000 - \$20,000	\$20,001 - \$25,000	\$25,001 – \$30,000	\$30,001 - \$35,000	No Salary Information Reported
2018	137	137	0	31	25	10	71
2019	189	148	0	27	15	19	87

A list of sources used to substantiate salary disclosures is available from the school. More detailed information can be obtained from the Director's Office.

Student's Initials: _	Date:
Initial only after you	have had sufficient time to read and understand the information.



Cost of Educational Program

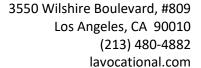
Total charges for the program for students completing on-time in **2019**: **§1675**. Additional charges may be incurred if the program is not completed on time.

Total charges for the program for students incurred if the program is not completed of	-	\$1675 . Additional charges may be
Student's Initials: Initial only after you have had sufficient t	Date:time to read and understand t	he information.
	Federal Student Loan Debt	
Students at L. A. Vocational Institute are n U.S. Department of Education criteria that programs.	ot eligible for federal student	
Student's Initials: Initial only after you have had sufficient t	Date:time to read and understand t	the information.
This fact sheet is filed with the Bureau for may have relating to completion rates, pla sheet contains the information as calculated	acement rates, starting salaries	•
Any questions a student may have regardi institution may be directed to the Bureau 400, Sacramento, CA 95833, www.bppe.c 1897.	for Private Postsecondary Edu	cation at 2535 Capitol Oaks Drive, Suite
Student Name (Print)		
Student Signature		Date
School Official		Date



Definitions

- "Number of Students Who Began the Program" means the number of students who began a program who
 were scheduled to complete the program within 100% of the published program length within the reporting
 calendar year and excludes all students who cancelled during the cancellation period.
- "Students Available for Graduation" is the number of students who began the program minus the number of students who have died, been incarcerated, or been called to active military duty.
- "Number of On-time Graduates" is the number of students who completed the program within 100% of the published program length within the reporting calendar year.
- "On-time Completion Rate" is the number of on-time graduates divided by the number of students available for graduation.
- "150% Graduates" is the number of students who completed the program within 150% of the program length (includes on-time graduates).
- "150% Completion Rate" is the number of students who completed the program in the reported calendar year within 150% of the published program length, including on-time graduates, divided by the number of students available for graduation.
- "Graduates Available for Employment" means the number of graduates minus the number of graduates unavailable for employment.
- "Graduates Unavailable for Employment" means the graduates who, after graduation, die, become incarcerated, are called to active military duty, are international students that leave the United States or do not have a visa allowing employment in the United States, or are continuing their education in an accredited or bureau-approved postsecondary institution.
- "Graduates Employed in the Field" means graduates who beginning within six months after a student completes the applicable educational program are gainfully employed, whose employment has been reported, and for whom the institution has documented verification of employment. For occupations for which the state requires passing an examination, the six months period begins after the announcement of the examination results for the first examination available after a student completes an applicable educational program.
- "Placement Rate Employed in the Field" is calculated by dividing the number of graduates gainfully employed in the field by the number of graduates available for employment.
- "Number of Graduates Taking Exam" is the number of graduates who took the first available exam in the reported calendar year.
- First Available Exam Date" is the date for the first available exam after a student completed a program.
- "Passage Rate" is calculated by dividing the number of graduates who passed the exam by the number of graduates who took the reported licensing exam.
- "Number Who Passed First Available Exam" is the number of graduates who took and passed the first available licensing exam after completing the program.
- "Salary" is as reported by graduate or graduate's employer.
- "No Salary Information Reported" is the number of graduates for whom, after making reasonable attempts, the school was not able to obtain salary information.





STUDENTS RIGHT TO CANCEL

You have the right to cancel the enrollment agreement and obtain a refund. The institution, for all students, without penalty or obligation shall refund 100 percent of the amount paid for institutional charges, less a reasonable deposit or application fee not to exceed two hundred fifty dollars (\$250), if the notice of cancellation is made through attendance at the first class session, or the seventh day after enrollment, whichever is later. Cancellation shall occur when you give written notice of cancellation at the address of the Institution shown on the top of this Agreement by mail or hand delivery. The written notice of cancellation, if sent by mail, is effective when deposited in the mail properly addressed with postage prepaid. The written notice of cancellation need not take any particular form and, however expressed, it is effective if it shows that you are no longer wish to be bound by this Agreement.



SCHOOL PERFORMANCE FACT SHEET CALENDAR YEARS 2018 & 2019

PHLEBOTOMY TECHNICIAN (ADVANCED) - 32 HOURS

On-time Completion Rates (Graduation Rates)

Includes data for the two calendar years prior to reporting

Calendar Year	Number of Students Who Began the Program	Students Available for Graduation	Number of On- Time Graduates	On-Time Completion Rate
2018	8	8	8	100%
2019	11	11	11	100%

Student's Initials:	Date:
Initial only after you	have had sufficient time to read and understand the information.

Job Placement Rates (includes data for the two calendar years prior to reporting)

Calendar Year	Number of Students Who Began Program	Number of Graduates	Graduates Available for Employment	Graduates Employed in the Field	Placement Rate % Employed in the Field
2018	8	8	8	8	100%
2019	11	11	11	11	100%

You may obtain from the institution a list of the employment positions determined to be in the field for which a student received education and training. Further information on this and the calculation of job placement rates can be addressed to the School Director.

Gainfully Employed Categories (includes data for the two calendar years prior to reporting) Part-Time vs. Full-Time Employment

Calendar Year	Graduates Employed in the Field 20-29 Hours Per Week	Graduates Employed in the Field at Least 30 Hours Per Week	Total Graduates Employed in the Field
2018	0	8	8
2019	0	11	11

Single Position vs. Concurrent Aggregated Position

Calendar Year	Graduates Employed in the Field in a Single Position	Graduates Employed in the Field in Concurrent Aggregated Positions	Total Graduates Employed in the Field
2018	8	0	8
2019	11	0	11



Self-Employed / Freelance Positions

Calendar Year	Graduates Employed who are Self-Employed or Working Freelance	Total Graduates Employed in the Field
2018	0	8
2019	0	11

Institutional Employment

	mstrutional Employment	
	Graduates Employed in the Field who are Employed	
	by the Institution, an Employer Owned by the	
	Institution, or an Employer who Shares Ownership	Total Graduates
Calendar Year	with the Institution	Employed in the Field
2018	0	8
2019	0	11

Student's Initia	s: Date:
Initial only after	you have had sufficient time to read and understand the information.

License Examination Passage Rates (includes data for the two calendar years prior to reporting)

Calendar Year	Number of Graduates in Calendar Year	Number of Graduates Taking Exam	Number Who Passed First Available Exam	Number Who Failed First Available Exam	Passage Rate
2018	8	8	8	0	100%
2019	11	11	11	0	100%

Licensure examination passage data is not available from the state agency administering the examination. We are unable to collect date from 0 graduates.

Student's Initials:	 		 Date:	 	 	

Initial only after you have had sufficient time to read and understand the information.

Salary and Wage Information (includes data for the two calendar years prior to reporting)

Annual salary and wages reported for graduates employed in the field

Calendar Year	Graduates Available for Employment	Graduates Employed in the Field	\$15,000 - \$20,000	\$20,001 - \$25,000	\$25,001 – \$30,000	\$30,001 - \$35,000	No Salary Information Reported
2018	8	8	0	0	5	3	0
2019	0	0	0	0	7	0	4

A list of sources used to substantiate salary disclosures is available from the school. More detailed information can be obtained from the Director's Office.

Student's Initials:	Date:
Initial only after you	have had sufficient time to read and understand the information.



Cost of Educational Program

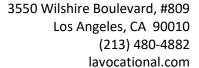
Total charges for the program for students completing on-time in **2019**: **§925**. Additional charges may be incurred if the program is not completed on time.

Total charges for the program for student incurred if the program is not completed		8: <u>\$925</u> . Additional charges may be
Student's Initials: Initial only after you have had sufficient	Date:time to read and understand	d the information.
Students at L. A. Vocational Institute are r U.S. Department of Education criteria that programs.	_	nt loans. This institution does not meet the
Student's Initials: Initial only after you have had sufficient	Date: time to read and understan	d the information
	acement rates, starting salar	cation. Regardless of any information you ies, or license exam passage rates, this fact
The state of the s	for Private Postsecondary E	not been satisfactorily answered by the ducation at 2535 Capitol Oaks Drive, Suite number (888) 370-7589 or by fax (916) 263-
Student Name (Print)		_
Student Signature		Date
School Official		Date



Definitions

- "Number of Students Who Began the Program" means the number of students who began a program who
 were scheduled to complete the program within 100% of the published program length within the reporting
 calendar year and excludes all students who cancelled during the cancellation period.
- "Students Available for Graduation" is the number of students who began the program minus the number of students who have died, been incarcerated, or been called to active military duty.
- "Number of On-time Graduates" is the number of students who completed the program within 100% of the published program length within the reporting calendar year.
- "On-time Completion Rate" is the number of on-time graduates divided by the number of students available for graduation.
- "150% Graduates" is the number of students who completed the program within 150% of the program length (includes on-time graduates).
- "150% Completion Rate" is the number of students who completed the program in the reported calendar year within 150% of the published program length, including on-time graduates, divided by the number of students available for graduation.
- "Graduates Available for Employment" means the number of graduates minus the number of graduates unavailable for employment.
- "Graduates Unavailable for Employment" means the graduates who, after graduation, die, become incarcerated, are called to active military duty, are international students that leave the United States or do not have a visa allowing employment in the United States, or are continuing their education in an accredited or bureau-approved postsecondary institution.
- "Graduates Employed in the Field" means graduates who beginning within six months after a student completes the applicable educational program are gainfully employed, whose employment has been reported, and for whom the institution has documented verification of employment. For occupations for which the state requires passing an examination, the six months period begins after the announcement of the examination results for the first examination available after a student completes an applicable educational program.
- "Placement Rate Employed in the Field" is calculated by dividing the number of graduates gainfully employed in the field by the number of graduates available for employment.
- "Number of Graduates Taking Exam" is the number of graduates who took the first available exam in the reported calendar year.
- First Available Exam Date" is the date for the first available exam after a student completed a program.
- "Passage Rate" is calculated by dividing the number of graduates who passed the exam by the number of graduates who took the reported licensing exam.
- "Number Who Passed First Available Exam" is the number of graduates who took and passed the first available licensing exam after completing the program.
- "Salary" is as reported by graduate or graduate's employer.
- "No Salary Information Reported" is the number of graduates for whom, after making reasonable attempts, the school was not able to obtain salary information.





STUDENTS RIGHT TO CANCEL

You have the right to cancel the enrollment agreement and obtain a refund. The institution, for all students, without penalty or obligation shall refund 100 percent of the amount paid for institutional charges, less a reasonable deposit or application fee not to exceed two hundred fifty dollars (\$250), if the notice of cancellation is made through attendance at the first class session, or the seventh day after enrollment, whichever is later. Cancellation shall occur when you give written notice of cancellation at the address of the Institution shown on the top of this Agreement by mail or hand delivery. The written notice of cancellation, if sent by mail, is effective when deposited in the mail properly addressed with postage prepaid. The written notice of cancellation need not take any particular form and, however expressed, it is effective if it shows that you are no longer wish to be bound by this Agreement.



SCHOOL PERFORMANCE FACT SHEET CALENDAR YEARS 2018 & 2019

PHYSICAL THERAPY AIDE - 300 HOURS

On-time Completion Rates (Graduation Rates)

Includes data for the two calendar years prior to reporting

Calendar Year	Number of Students Who Began the Program	Students Available for Graduation	Number of On- Time Graduates	On-Time Completion Rate
2018	9	9	9	100%
2019	8	8	8	100%

Student's Initials:	Date:
Initial only after ye	ou have had sufficient time to read and understand the information.

Job Placement Rates (includes data for the two calendar years prior to reporting)

Calendar Year	Number of Students Who Began Program	Number of Graduates	Graduates Available for Employment	Graduates Employed in the Field	Placement Rate % Employed in the Field
2018	9	9	9	7	78%
2019	8	8	8	6	75%

You may obtain from the institution a list of the employment positions determined to be in the field for which a student received education and training. Further information on this and the calculation of job placement rates can be addressed to the School Director.

<u>Gainfully Employed Categories (includes data for the two calendar years prior to reporting)</u> Part-Time vs. Full-Time Employment

Calendar Year	Graduates Employed in the Field 20-29 Hours Per Week	Graduates Employed in the Field at Least 30 Hours Per Week	Total Graduates Employed in the Field
2018	0	7	7
2019	0	6	6

Single Position vs. Concurrent Aggregated Position

Calendar Year	Graduates Employed in the Field in a Single Position	Graduates Employed in the Field in Concurrent Aggregated Positions	Total Graduates Employed in the Field
2018	7	0	7
2019	6	0	6

Updated August 26, 2021



Self-Employed / Freelance Positions

Calendar Year	Graduates Employed who are Self-Employed or Working Freelance	Total Graduates Employed in the Field
2018	0	7
2019	0	6

Institutional Employment

	Graduates Employed in the Field who are Employed				
	by the Institution, an Employer Owned by the				
	Institution, or an Employer who Shares Ownership Total Graduates				
Calendar Year	with the Institution	Employed in the Field			
2018	0	7			
2019	0	6			

Student's Initials:	Date:
Initial only after vo	u have had sufficient time to read and understand the information.

Salary and Wage Information (includes data for the two calendar years prior to reporting)

Annual salary and wages reported for graduates employed in the field

incurred if the program is not completed on time.

	0 1						
Calendar Year	Graduates Available for Employment	Graduates Employed in the Field	\$15,000 - \$20,000	\$20,001 - \$25,000	\$25,001 – \$30,000	\$30,001 - \$35,000	No Salary Information Reported
2018	9	7	0	0	4	2	1
2019	8	6	0	0	3	0	3

A list of sources used to substantiate salary disclosures is available from the school. More detailed information can be obtained from the Director's Office.

Student's Initials:	Date:		
Initial only after you ha	ve had sufficient time to read and	understand the infor	mation.
	Cost of Education	<u>nal Program</u>	
Total charges for the pro-	ogram for students completing on-t	ime in 2019: \$2675 .	Additional charges may be

Total charges for the program for students completing on-time in **2018**: **\$2675**. Additional charges may be incurred if the program is not completed on time.

Student's Initials: _	Date:
Initial only after you	ave had sufficient time to read and understand the information



1897.

3550 Wilshire Boulevard, #809 Los Angeles, CA 90010 (213) 480-4882 lavocational.com

Federal Student Loan Debt

Students at L. A. Vocational Institute are not eligible for federal student loans. This institution does not meet the U.S. Department of Education criteria that would allow its students to participate in federal student aid programs.

Student's Initials: _____ Date: _____ Initial only after you have had sufficient time to read and understand the information

This fact sheet is filed with the Bureau for Private Postsecondary Education. Regardless of any information you may have relating to completion rates, placement rates, starting salaries, or license exam passage rates, this fact sheet contains the information as calculated pursuant to state law.

Any questions a student may have regarding this fact sheet that have not been satisfactorily answered by the


institution may be directed to the Bureau for Private Postsecondary Education at 2535 Capitol Oaks Drive, Suite 400, Sacramento, CA 95833, www.bppe.ca.gov, toll-free telephone number (888) 370-7589 or by fax (916) 263-

Student Name (Print)	
Student Signature	
School Official	



Definitions

- "Number of Students Who Began the Program" means the number of students who began a program who
 were scheduled to complete the program within 100% of the published program length within the reporting
 calendar year and excludes all students who cancelled during the cancellation period.
- "Students Available for Graduation" is the number of students who began the program minus the number of students who have died, been incarcerated, or been called to active military duty.
- "Number of On-time Graduates" is the number of students who completed the program within 100% of the published program length within the reporting calendar year.
- "On-time Completion Rate" is the number of on-time graduates divided by the number of students available for graduation.
- "150% Graduates" is the number of students who completed the program within 150% of the program length (includes on-time graduates).
- "150% Completion Rate" is the number of students who completed the program in the reported calendar year within 150% of the published program length, including on-time graduates, divided by the number of students available for graduation.
- "Graduates Available for Employment" means the number of graduates minus the number of graduates unavailable for employment.
- "Graduates Unavailable for Employment" means the graduates who, after graduation, die, become incarcerated, are called to active military duty, are international students that leave the United States or do not have a visa allowing employment in the United States, or are continuing their education in an accredited or bureau-approved postsecondary institution.
- "Graduates Employed in the Field" means graduates who beginning within six months after a student completes the applicable educational program are gainfully employed, whose employment has been reported, and for whom the institution has documented verification of employment. For occupations for which the state requires passing an examination, the six months period begins after the announcement of the examination results for the first examination available after a student completes an applicable educational program.
- "Placement Rate Employed in the Field" is calculated by dividing the number of graduates gainfully employed in the field by the number of graduates available for employment.
- "Number of Graduates Taking Exam" is the number of graduates who took the first available exam in the reported calendar year.
- First Available Exam Date" is the date for the first available exam after a student completed a program.
- "Passage Rate" is calculated by dividing the number of graduates who passed the exam by the number of graduates who took the reported licensing exam.
- "Number Who Passed First Available Exam" is the number of graduates who took and passed the first available licensing exam after completing the program.
- "Salary" is as reported by graduate or graduate's employer.
- "No Salary Information Reported" is the number of graduates for whom, after making reasonable attempts, the school was not able to obtain salary information.





STUDENTS RIGHT TO CANCEL

You have the right to cancel the enrollment agreement and obtain a refund. The institution, for all students, without penalty or obligation shall refund 100 percent of the amount paid for institutional charges, less a reasonable deposit or application fee not to exceed two hundred fifty dollars (\$250), if the notice of cancellation is made through attendance at the first class session, or the seventh day after enrollment, whichever is later. Cancellation shall occur when you give written notice of cancellation at the address of the Institution shown on the top of this Agreement by mail or hand delivery. The written notice of cancellation, if sent by mail, is effective when deposited in the mail properly addressed with postage prepaid. The written notice of cancellation need not take any particular form and, however expressed, it is effective if it shows that you are no longer wish to be bound by this Agreement.



SCHOOL PERFORMANCE FACT SHEET CALENDAR YEARS 2018 & 2019

MASSAGE THERAPY - 150 HRS

On-time Completion Rates (Graduation Rates)

Includes data for the two calendar years prior to reporting

Calendar Year	Number of Students Who Began the Program	Students Available for Graduation	Number of On- Time Graduates	On-Time Completion Rate
2018	0	0	0	0
2019	0	0	0	0

Student's Initials:	Date:
Initial only after vo	ou have had sufficient time to read and understand the information.

Job Placement Rates (includes data for the two calendar years prior to reporting)

Calendar Year	Number of Students Who Began Program	Number of Graduates	Graduates Available for Employment	Graduates Employed in the Field	Placement Rate % Employed in the Field
2018	0	0	0	0	0
2019	0	0	0	0	0

You may obtain from the institution a list of the employment positions determined to be in the field for which a student received education and training. Further information on this and the calculation of job placement rates can be addressed to the School Director.

Gainfully Employed Categories (includes data for the two calendar years prior to reporting)

Part-Time vs. Full-Time Employment

Calendar Year	Graduates Employed in the Field 20-29 Hours Per Week	Graduates Employed in the Field at Least 30 Hours Per Week	Total Graduates Employed in the Field
2018	0	0	0
2019	0	0	0

Single Position vs. Concurrent Aggregated Position

Calendar Year	Graduates Employed in the Field in a Single Position	Graduates Employed in the Field in Concurrent Aggregated Positions	Total Graduates Employed in the Field
2018	0	0	0
2019	0	0	0



Self-Employed / Freelance Positions

Calendar Year	Graduates Employed who are Self-Employed or Working Freelance	Total Graduates Employed in the Field
2018	0	0
2019	0	0

Institutional Employment

	Graduates Employed in the Field who are Employed	
	by the Institution, an Employer Owned by the	
	Institution, or an Employer who Shares Ownership	Total Graduates
Calendar Year	with the Institution	Employed in the Field
2018	0	0
2019	0	0

Student's	Initials	Date:
Initial only	after	you have had sufficient time to read and understand the information.

License Examination Passage Rates (includes data for the two calendar years prior to reporting)

Calendar Year	Number of Graduates in Calendar Year	Number of Graduates Taking Exam	Number Who Passed First Available Exam	Number Who Failed First Available Exam	Passage Rate
2018	0	0	0	0	0
2019	0	0	0	0	0

Licensure examination passage data is not available from the state agency administering the examination. We are unable to collect date from 0 graduates.

Student's Initials:	Date:
Initial only after vo	u have had sufficient time to read and understand the information.

Salary and Wage Information (includes data for the two calendar years prior to reporting)

Annual salary and wages reported for graduates employed in the field

	Graduates	Graduates					No Salary
Calendar	Available for	Employed	\$15,000 -	\$20,001 -	\$25,001 -	\$30,001 -	Information
Year	Employment	in the Field	\$20,000	\$25,000	\$30,000	\$35,000	Reported
2018	0	0	0	0	0	0	0
2019	0	0	0	0	0	0	0

A list of sources used to substantiate salary disclosures is available from the school. More detailed information can be obtained from the Director's Office.

Student's Initials:	Date:	
-	u have had sufficient time to read and understand the information.	
illitial Olliy after you	a nave nau sumcient time to reau and understand the information.	



Cost of Educational Program


Total charges for the program for students completing on-time in **2019**: **§1625**. Additional charges may be incurred if the program is not completed on time.

Total charges for the program for students incurred if the program is not completed of	_	\$1625 . Additional charges may be
Student's Initials: Initial only after you have had sufficient t	Date:time to read and understand t	the information.
Students at L. A. Vocational Institute are n U.S. Department of Education criteria that programs.	_	
Student's Initials: Initial only after you have had sufficient t	Date:time to read and understand t	the information
This fact sheet is filed with the Bureau for may have relating to completion rates, plasheet contains the information as calculat	acement rates, starting salaries	
Any questions a student may have regardinstitution may be directed to the Bureau 400, Sacramento, CA 95833,		



Definitions

- "Number of Students Who Began the Program" means the number of students who began a program who
 were scheduled to complete the program within 100% of the published program length within the reporting
 calendar year and excludes all students who cancelled during the cancellation period.
- "Students Available for Graduation" is the number of students who began the program minus the number of students who have died, been incarcerated, or been called to active military duty.
- "Number of On-time Graduates" is the number of students who completed the program within 100% of the published program length within the reporting calendar year.
- "On-time Completion Rate" is the number of on-time graduates divided by the number of students available for graduation.
- "150% Graduates" is the number of students who completed the program within 150% of the program length (includes on-time graduates).
- "150% Completion Rate" is the number of students who completed the program in the reported calendar year within 150% of the published program length, including on-time graduates, divided by the number of students available for graduation.
- "Graduates Available for Employment" means the number of graduates minus the number of graduates unavailable for employment.
- "Graduates Unavailable for Employment" means the graduates who, after graduation, die, become incarcerated, are called to active military duty, are international students that leave the United States or do not have a visa allowing employment in the United States, or are continuing their education in an accredited or bureau-approved postsecondary institution.
- "Graduates Employed in the Field" means graduates who beginning within six months after a student completes the applicable educational program are gainfully employed, whose employment has been reported, and for whom the institution has documented verification of employment. For occupations for which the state requires passing an examination, the six months period begins after the announcement of the examination results for the first examination available after a student completes an applicable educational program.
- "Placement Rate Employed in the Field" is calculated by dividing the number of graduates gainfully employed in the field by the number of graduates available for employment.
- "Number of Graduates Taking Exam" is the number of graduates who took the first available exam in the reported calendar year.
- First Available Exam Date" is the date for the first available exam after a student completed a program.
- "Passage Rate" is calculated by dividing the number of graduates who passed the exam by the number of graduates who took the reported licensing exam.
- "Number Who Passed First Available Exam" is the number of graduates who took and passed the first available licensing exam after completing the program.
- "Salary" is as reported by graduate or graduate's employer.
- "No Salary Information Reported" is the number of graduates for whom, after making reasonable attempts, the school was not able to obtain salary information.





STUDENTS RIGHT TO CANCEL

You have the right to cancel the enrollment agreement and obtain a refund. The institution, for all students, without penalty or obligation shall refund 100 percent of the amount paid for institutional charges, less a reasonable deposit or application fee not to exceed two hundred fifty dollars (\$250), if the notice of cancellation is made through attendance at the first class session, or the seventh day after enrollment, whichever is later. Cancellation shall occur when you give written notice of cancellation at the address of the Institution shown on the top of this Agreement by mail or hand delivery. The written notice of cancellation, if sent by mail, is effective when deposited in the mail properly addressed with postage prepaid. The written notice of cancellation need not take any particular form and, however expressed, it is effective if it shows that you are no longer wish to be bound by this Agreement.



SCHOOL PERFORMANCE FACT SHEET CALENDAR YEARS 2018 & 2019

MASSAGE THERAPIST I - 300 HRS

On-time Completion Rates (Graduation Rates)

Includes data for the two calendar years prior to reporting

Calendar Year	Number of Students Who Began the Program	Students Available for Graduation	Number of On- Time Graduates	On-Time Completion Rate
2018	0	0	0	0
2019	0	0	0	0

Student's Initials:	Date:
Initial only after vo	ou have had sufficient time to read and understand the information.

Job Placement Rates (includes data for the two calendar years prior to reporting)

Calendar Year	Number of Students Who Began Program	Number of Graduates	Graduates Available for Employment	Graduates Employed in the Field	Placement Rate % Employed in the Field
2018	0	0	0	0	0
2019	0	0	0	0	0

You may obtain from the institution a list of the employment positions determined to be in the field for which a student received education and training. Further information on this and the calculation of job placement rates can be addressed to the School Director.

Gainfully Employed Categories (includes data for the two calendar years prior to reporting)

Part-Time vs. Full-Time Employment

Calendar Year	Graduates Employed in the Field 20-29 Hours Per Week	Graduates Employed in the Field at Least 30 Hours Per Week	Total Graduates Employed in the Field	
2018	0	0	0	
2019	0	0	0	

Single Position vs. Concurrent Aggregated Position

Graduates Employed in the Field in a Single Calendar Year Position		Graduates Employed in the Field in Concurrent Aggregated Positions	Total Graduates Employed in the Field	
2018	0	0	0	
2019	0	0	0	



Self-Employed / Freelance Positions

Graduates Employed who are Self-Employed or Calendar Year Working Freelance		Total Graduates Employed in the Field	
2018	0	0	
2019	0	0	

Institutional Employment

	Graduates Employed in the Field who are Employed			
	by the Institution, an Employer Owned by the			
	Institution, or an Employer who Shares Ownership	Total Graduates		
Calendar Year	with the Institution	Employed in the Field		
2018	0	0		
2019	0	0		

Student's Initia	s: Date:
Initial only after	you have had sufficient time to read and understand the information.

License Examination Passage Rates (includes data for the two calendar years prior to reporting)

Calendar Year	Number of Graduates in Calendar Year	Number of Graduates Taking Exam	Number Who Passed First Available Exam	Number Who Failed First Available Exam	Passage Rate
2018	0	0	0	0	0
2019	0	0	0	0	0

Licensure examination passage data is not available from the state agency administering the examination. We are unable to collect date from 0 graduates.

Student's Initials:	Date:
Initial only after vo	u have had sufficient time to read and understand the information.

Salary and Wage Information (includes data for the two calendar years prior to reporting)

Annual salary and wages reported for graduates employed in the field

	Graduates	Graduates					No Salary
Calendar	Available for	Employed	\$15,000 -	\$20,001 -	\$25,001 -	\$30,001 -	Information
Year	Employment	in the Field	\$20,000	\$25,000	\$30,000	\$35,000	Reported
2018	0	0	0	0	0	0	0
2019	0	0	0	0	0	0	0

A list of sources used to substantiate salary disclosures is available from the school. More detailed information can be obtained from the Director's Office.

Student's Initials:	Date:				
nitial only after you have had sufficient time to read and understand the information.					



Cost of Educational Program


Total charges for the program for students completing on-time in **2019**: **§2675**. Additional charges may be incurred if the program is not completed on time.

Total charges for the program for students completing on-time in 2018 : \$2675 . Additional charges may be incurred if the program is not completed on time.				
Student's Initials: Initial only after you have had sufficient to	Date:ime to read and understand the info	rmation.		
Students at L. A. Vocational Institute are no U.S. Department of Education criteria that programs.				
Student's Initials: Initial only after you have had sufficient to	Date:ime to read and understand the info	rmation		
This fact sheet is filed with the Bureau for may have relating to completion rates, plasheet contains the information as calculated	cement rates, starting salaries, or lice			
Any questions a student may have regarding institution may be directed to the Bureau for 400, Sacramento, CA 95833,				



Definitions

- "Number of Students Who Began the Program" means the number of students who began a program who
 were scheduled to complete the program within 100% of the published program length within the reporting
 calendar year and excludes all students who cancelled during the cancellation period.
- "Students Available for Graduation" is the number of students who began the program minus the number of students who have died, been incarcerated, or been called to active military duty.
- "Number of On-time Graduates" is the number of students who completed the program within 100% of the published program length within the reporting calendar year.
- "On-time Completion Rate" is the number of on-time graduates divided by the number of students available for graduation.
- "150% Graduates" is the number of students who completed the program within 150% of the program length (includes on-time graduates).
- "150% Completion Rate" is the number of students who completed the program in the reported calendar year within 150% of the published program length, including on-time graduates, divided by the number of students available for graduation.
- "Graduates Available for Employment" means the number of graduates minus the number of graduates unavailable for employment.
- "Graduates Unavailable for Employment" means the graduates who, after graduation, die, become incarcerated, are called to active military duty, are international students that leave the United States or do not have a visa allowing employment in the United States, or are continuing their education in an accredited or bureau-approved postsecondary institution.
- "Graduates Employed in the Field" means graduates who beginning within six months after a student completes the applicable educational program are gainfully employed, whose employment has been reported, and for whom the institution has documented verification of employment. For occupations for which the state requires passing an examination, the six months period begins after the announcement of the examination results for the first examination available after a student completes an applicable educational program.
- "Placement Rate Employed in the Field" is calculated by dividing the number of graduates gainfully employed in the field by the number of graduates available for employment.
- "Number of Graduates Taking Exam" is the number of graduates who took the first available exam in the reported calendar year.
- First Available Exam Date" is the date for the first available exam after a student completed a program.
- "Passage Rate" is calculated by dividing the number of graduates who passed the exam by the number of graduates who took the reported licensing exam.
- "Number Who Passed First Available Exam" is the number of graduates who took and passed the first available licensing exam after completing the program.
- "Salary" is as reported by graduate or graduate's employer.
- "No Salary Information Reported" is the number of graduates for whom, after making reasonable attempts, the school was not able to obtain salary information.





STUDENTS RIGHT TO CANCEL

You have the right to cancel the enrollment agreement and obtain a refund. The institution, for all students, without penalty or obligation shall refund 100 percent of the amount paid for institutional charges, less a reasonable deposit or application fee not to exceed two hundred fifty dollars (\$250), if the notice of cancellation is made through attendance at the first class session, or the seventh day after enrollment, whichever is later. Cancellation shall occur when you give written notice of cancellation at the address of the Institution shown on the top of this Agreement by mail or hand delivery. The written notice of cancellation, if sent by mail, is effective when deposited in the mail properly addressed with postage prepaid. The written notice of cancellation need not take any particular form and, however expressed, it is effective if it shows that you are no longer wish to be bound by this Agreement.



SCHOOL PERFORMANCE FACT SHEET CALENDAR YEARS 2018 & 2019

MASSAGE THERAPIST II – 500 HOURS

On-time Completion Rates (Graduation Rates)

Includes data for the two calendar years prior to reporting

Calendar Year	Number of Students Who Began the Program	Students Available for Graduation	Number of On- Time Graduates	On-Time Completion Rate
2018	0	0	0	0
2019	0	0	0	0

Student's Initials:	Date:
Initial only after you	have had sufficient time to read and understand the information.

Job Placement Rates (includes data for the two calendar years prior to reporting)

Calendar Year	Number of Students Who Began Program	Number of Graduates	Graduates Available for Employment	Graduates Employed in the Field	Placement Rate % Employed in the Field
2018	0	0	0	0	0
2019	0	0	0	0	0

You may obtain from the institution a list of the employment positions determined to be in the field for which a student received education and training. Further information on this and the calculation of job placement rates can be addressed to the School Director.

Gainfully Employed Categories (includes data for the two calendar years prior to reporting)

Part-Time vs. Full-Time Employment

Tare time to tail time 2 mpto ymene						
Calendar Year	Graduates Employed in the Field 20-29 Hours Per Week	Graduates Employed in the Field at Least 30 Hours Per Week	Total Graduates Employed in the Field			
2018	0	0	0			
2019	0	0	0			

Single Position vs. Concurrent Aggregated Position

Calendar Year	Graduates Employed in the Field in a Single Position	Graduates Employed in the Field in Concurrent Aggregated Positions	Total Graduates Employed in the Field
2018	0	0	0
2019	0	0	0



Self-Employed / Freelance Positions

Calendar Year	Graduates Employed who are Self-Employed or Working Freelance	Total Graduates Employed in the Field
2018	0	0
2019	0	0

Institutional Employment

Calendar Year	Graduates Employed in the Field who are Employed by the Institution, an Employer Owned by the Institution, or an Employer who Shares Ownership with the Institution	Total Graduates Employed in the Field
2018	0	0
2019	0	0

Student's Initials	Date:
Initial only after	you have had sufficient time to read and understand the information.

Salary and Wage Information (includes data for the two calendar years prior to reporting)

Annual salary and wages reported for graduates employed in the field

Calendar Year	Graduates Available for Employment	Graduates Employed in the Field	\$15,000 - \$20,000	\$20,001 - \$25,000	\$25,001 – \$30,000	\$30,001 - \$35,000	No Salary Information Reported
2018	0	0	0	0	0	0	0
2019	0	0	0	0	0	0	0

A list of sources used to substantiate salary disclosures is available from the school. More detailed information can be obtained from the Director's Office.

Student's Initials:	Date:
Initial only after you	have had sufficient time to read and understand the information

Cost of Educational Program

Total charges for the program for students completing on-time in **2019**: **§3875**. Additional charges may be incurred if the program is not completed on time.

Total charges for the program for students completing on-time in **2018**: **\$3875**. Additional charges may be incurred if the program is not completed on time.

Student's Initials: _	Date:	
Initial only after you	have had sufficient time to read and understand the inf	formation.



1897.

3550 Wilshire Boulevard, #809 Los Angeles, CA 90010 (213) 480-4882 lavocational.com

Federal Student Loan Debt

Students at L. A. Vocational Institute are not eligible for federal student loans. This institution does not meet the U.S. Department of Education criteria that would allow its students to participate in federal student aid programs.

Student's Initials: _____ Date: _____ Initial only after you have had sufficient time to read and understand the information

This fact sheet is filed with the Bureau for Private Postsecondary Education. Regardless of any information you may have relating to completion rates, placement rates, starting salaries, or license exam passage rates, this fact sheet contains the information as calculated pursuant to state law.


Any questions a student may have regarding this fact sheet that have not been satisfactorily answered by the

institution may be directed to the Bureau for Private Postsecondary Education at 2535 Capitol Oaks Drive, Suite 400, Sacramento, CA 95833, www.bppe.ca.gov, toll-free telephone number (888) 370-7589 or by fax (916) 263-

Student Name (Print)	
Student Signature	
School Official	



- "Number of Students Who Began the Program" means the number of students who began a program who
 were scheduled to complete the program within 100% of the published program length within the reporting
 calendar year and excludes all students who cancelled during the cancellation period.
- "Students Available for Graduation" is the number of students who began the program minus the number of students who have died, been incarcerated, or been called to active military duty.
- "Number of On-time Graduates" is the number of students who completed the program within 100% of the published program length within the reporting calendar year.
- "On-time Completion Rate" is the number of on-time graduates divided by the number of students available for graduation.
- "150% Graduates" is the number of students who completed the program within 150% of the program length (includes on-time graduates).
- "150% Completion Rate" is the number of students who completed the program in the reported calendar year within 150% of the published program length, including on-time graduates, divided by the number of students available for graduation.
- "Graduates Available for Employment" means the number of graduates minus the number of graduates unavailable for employment.
- "Graduates Unavailable for Employment" means the graduates who, after graduation, die, become incarcerated, are called to active military duty, are international students that leave the United States or do not have a visa allowing employment in the United States, or are continuing their education in an accredited or bureau-approved postsecondary institution.
- "Graduates Employed in the Field" means graduates who beginning within six months after a student completes the applicable educational program are gainfully employed, whose employment has been reported, and for whom the institution has documented verification of employment. For occupations for which the state requires passing an examination, the six months period begins after the announcement of the examination results for the first examination available after a student completes an applicable educational program.
- "Placement Rate Employed in the Field" is calculated by dividing the number of graduates gainfully employed in the field by the number of graduates available for employment.
- "Number of Graduates Taking Exam" is the number of graduates who took the first available exam in the reported calendar year.
- First Available Exam Date" is the date for the first available exam after a student completed a program.
- "Passage Rate" is calculated by dividing the number of graduates who passed the exam by the number of graduates who took the reported licensing exam.
- "Number Who Passed First Available Exam" is the number of graduates who took and passed the first available licensing exam after completing the program.
- "Salary" is as reported by graduate or graduate's employer.
- "No Salary Information Reported" is the number of graduates for whom, after making reasonable attempts, the school was not able to obtain salary information.







SCHOOL PERFORMANCE FACT SHEET CALENDAR YEARS 2018 & 2019

MASSAGE THERAPY III - 800 HRS

On-time Completion Rates (Graduation Rates)

Includes data for the two calendar years prior to reporting

Calendar Year	Number of Students Who Began the Program	Students Available for Graduation	Number of On- Time Graduates	On-Time Completion Rate
2018	0	0	0	0
2019	0	0	0	0

Student's Initials:	Date:
Initial only after vol	have had sufficient time to read and understand the information.

Job Placement Rates (includes data for the two calendar years prior to reporting)

Calendar Year	Number of Students Who Began Program	Number of Graduates	Graduates Available for Employment	Graduates Employed in the Field	Placement Rate % Employed in the Field
2018	0	0	0	0	0
2019	0	0	0	0	0

You may obtain from the institution a list of the employment positions determined to be in the field for which a student received education and training. Further information on this and the calculation of job placement rates can be addressed to the School Director.

Gainfully Employed Categories (includes data for the two calendar years prior to reporting)

Part-Time vs. Full-Time Employment

Calendar Year	Graduates Employed in the Field 20-29 Hours Per Week	Graduates Employed in the Field at Least 30 Hours Per Week	Total Graduates Employed in the Field
2018	0	0	0
2019	0	0	0

Single Position vs. Concurrent Aggregated Position

Calendar Year	Graduates Employed in the Field in a Single Position	Graduates Employed in the Field in Concurrent Aggregated Positions	Total Graduates Employed in the Field
2018	0	0	0
2019	0	0	0



Self-Employed / Freelance Positions

Calendar Year	Graduates Employed who are Self-Employed or Working Freelance	Total Graduates Employed in the Field
2018	0	0
2019	0	0

Institutional Employment

	Graduates Employed in the Field who are Employed				
	by the Institution, an Employer Owned by the				
	Institution, or an Employer who Shares Ownership	Total Graduates			
Calendar Year	with the Institution	Employed in the Field			
2018	0	0			
2019	0	0			

Student's Initia	s: Date:
Initial only after	you have had sufficient time to read and understand the information.

License Examination Passage Rates (includes data for the two calendar years prior to reporting)

Calendar Year	Number of Graduates in Calendar Year	Number of Graduates Taking Exam	Number Who Passed First Available Exam	Number Who Failed First Available Exam	Passage Rate
2018	0	0	0	0	0
2019	0	0	0	0	0

Licensure examination passage data is not available from the state agency administering the examination. We are unable to collect date from 0 graduates.

Student's Initials:	Date:
Initial only after vo	u have had sufficient time to read and understand the information.

Salary and Wage Information (includes data for the two calendar years prior to reporting)

Annual salary and wages reported for graduates employed in the field

	Graduates	Graduates					No Salary
Calendar	Available for	Employed	\$15,000 -	\$20,001 -	\$25,001 -	\$30,001 -	Information
Year	Employment	in the Field	\$20,000	\$25,000	\$30,000	\$35,000	Reported
2018	0	0	0	0	0	0	0
2019	0	0	0	0	0	0	0

A list of sources used to substantiate salary disclosures is available from the school. More detailed information can be obtained from the Director's Office.

Student's Initials:	Date:	
Initial only after you	u have had sufficient time to read and understand the information.	




Cost of Educational Program

Total charges for the program for students completing on-time in **2019**: **§5775**. Additional charges may be incurred if the program is not completed on time.

Total charges for the program for students incurred if the program is not completed or		Additional charges may be
Student's Initials: Initial only after you have had sufficient t	Date:ime to read and understand the info	rmation.
Students at L. A. Vocational Institute are no U.S. Department of Education criteria that programs.	_	
Student's Initials: Initial only after you have had sufficient to	Date:ime to read and understand the info	rmation
This fact sheet is filed with the Bureau for may have relating to completion rates, pla sheet contains the information as calculate	cement rates, starting salaries, or lice	
Any questions a student may have regarding institution may be directed to the Bureau of 400, Sacramento, CA 95833,		



- "Number of Students Who Began the Program" means the number of students who began a program who
 were scheduled to complete the program within 100% of the published program length within the reporting
 calendar year and excludes all students who cancelled during the cancellation period.
- "Students Available for Graduation" is the number of students who began the program minus the number of students who have died, been incarcerated, or been called to active military duty.
- "Number of On-time Graduates" is the number of students who completed the program within 100% of the published program length within the reporting calendar year.
- "On-time Completion Rate" is the number of on-time graduates divided by the number of students available for graduation.
- "150% Graduates" is the number of students who completed the program within 150% of the program length (includes on-time graduates).
- "150% Completion Rate" is the number of students who completed the program in the reported calendar year within 150% of the published program length, including on-time graduates, divided by the number of students available for graduation.
- "Graduates Available for Employment" means the number of graduates minus the number of graduates unavailable for employment.
- "Graduates Unavailable for Employment" means the graduates who, after graduation, die, become incarcerated, are called to active military duty, are international students that leave the United States or do not have a visa allowing employment in the United States, or are continuing their education in an accredited or bureau-approved postsecondary institution.
- "Graduates Employed in the Field" means graduates who beginning within six months after a student completes the applicable educational program are gainfully employed, whose employment has been reported, and for whom the institution has documented verification of employment. For occupations for which the state requires passing an examination, the six months period begins after the announcement of the examination results for the first examination available after a student completes an applicable educational program.
- "Placement Rate Employed in the Field" is calculated by dividing the number of graduates gainfully employed in the field by the number of graduates available for employment.
- "Number of Graduates Taking Exam" is the number of graduates who took the first available exam in the reported calendar year.
- First Available Exam Date" is the date for the first available exam after a student completed a program.
- "Passage Rate" is calculated by dividing the number of graduates who passed the exam by the number of graduates who took the reported licensing exam.
- "Number Who Passed First Available Exam" is the number of graduates who took and passed the first available licensing exam after completing the program.
- "Salary" is as reported by graduate or graduate's employer.
- "No Salary Information Reported" is the number of graduates for whom, after making reasonable attempts, the school was not able to obtain salary information.







SCHOOL PERFORMANCE FACT SHEET CALENDAR YEARS 2018 & 2019

N-CLEX-RN - 200 HRS

On-time Completion Rates (Graduation Rates)

Includes data for the two calendar years prior to reporting

Calendar Year	Number of Students Who Began the Program	Students Available for Graduation	Number of On- Time Graduates	On-Time Completion Rate
2018	0	0	0	0
2019	0	0	0	0

Student's Initials:	Date:
Initial only after vo	ou have had sufficient time to read and understand the information.

Job Placement Rates (includes data for the two calendar years prior to reporting)

Calendar Year	Number of Students Who Began Program	Number of Graduates	Graduates Available for Employment	Graduates Employed in the Field	Placement Rate % Employed in the Field
2018	0	0	0	0	0
2019	0	0	0	0	0

You may obtain from the institution a list of the employment positions determined to be in the field for which a student received education and training. Further information on this and the calculation of job placement rates can be addressed to the School Director.

Gainfully Employed Categories (includes data for the two calendar years prior to reporting)

Part-Time vs. Full-Time Employment

Calendar Year	Graduates Employed in the Field 20-29 Hours Per Week	Graduates Employed in the Field at Least 30 Hours Per Week	Total Graduates Employed in the Field
2018	0	0	0
2019	0	0	0

Single Position vs. Concurrent Aggregated Position

Calendar Year	Graduates Employed in the Field in a Single Position	Graduates Employed in the Field in Concurrent Aggregated Positions	Total Graduates Employed in the Field
2018	0	0	0
2019	0	0	0



Self-Employed / Freelance Positions

Calendar Year	Graduates Employed who are Self-Employed or endar Year Working Freelance	
2018	0	0
2019	0	0

Institutional Employment

	Graduates Employed in the Field who are Employed				
	by the Institution, an Employer Owned by the				
	Institution, or an Employer who Shares Ownership	Total Graduates			
Calendar Year	with the Institution	Employed in the Field			
2018	0	0			
2019	0	0			

Student's Initia	s: Date:
Initial only after	you have had sufficient time to read and understand the information.

License Examination Passage Rates (includes data for the two calendar years prior to reporting)

Calendar Year	Number of Graduates in Calendar Year	Number of Graduates Taking Exam	Number Who Passed First Available Exam	Number Who Failed First Available Exam	Passage Rate
2018	0	0	0	0	0
2019	0	0	0	0	0

Licensure examination passage data is not available from the state agency administering the examination. We are unable to collect date from 0 graduates.

Student's Initials:	Date:
Initial only after you	have had sufficient time to read and understand the information.

Salary and Wage Information (includes data for the two calendar years prior to reporting)

Annual salary and wages reported for graduates employed in the field

	Graduates	Graduates					No Salary
Calendar	Available for	Employed	\$15,000 -	\$20,001 -	\$25,001 -	\$30,001 -	Information
Year	Employment	in the Field	\$20,000	\$25,000	\$30,000	\$35,000	Reported
2018	0	0	0	0	0	0	0
2019	0	0	0	0	0	0	0

A list of sources used to substantiate salary disclosures is available from the school. More detailed information can be obtained from the Director's Office.

Student's Initials:	Date:		
Initial only after you have had suff	icient time to read	and understand the information.	




Cost of Educational Program

Total charges for the program for students completing on-time in **2019**: **§2575**. Additional charges may be incurred if the program is not completed on time.

Total charges for the program for students incurred if the program is not completed of	· ·	Additional charges may be
Student's Initials: Initial only after you have had sufficient t	Date:ime to read and understand the infor	mation.
Students at L. A. Vocational Institute are n U.S. Department of Education criteria that programs.	•	
Student's Initials: Initial only after you have had sufficient t	Date: ime to read and understand the infor	rmation
This fact sheet is filed with the Bureau for may have relating to completion rates, pla sheet contains the information as calculate	cement rates, starting salaries, or lice	-
Any questions a student may have regardi institution may be directed to the Bureau 400, Sacramento, CA 95833, www.bppe.c 1897.	for Private Postsecondary Education a	it 2535 Capitol Oaks Drive, Suite
Student Name (Print)		
Student Signature		Date
School Official		Date



- "Number of Students Who Began the Program" means the number of students who began a program who
 were scheduled to complete the program within 100% of the published program length within the reporting
 calendar year and excludes all students who cancelled during the cancellation period.
- "Students Available for Graduation" is the number of students who began the program minus the number of students who have died, been incarcerated, or been called to active military duty.
- "Number of On-time Graduates" is the number of students who completed the program within 100% of the published program length within the reporting calendar year.
- "On-time Completion Rate" is the number of on-time graduates divided by the number of students available for graduation.
- "150% Graduates" is the number of students who completed the program within 150% of the program length (includes on-time graduates).
- "150% Completion Rate" is the number of students who completed the program in the reported calendar year within 150% of the published program length, including on-time graduates, divided by the number of students available for graduation.
- "Graduates Available for Employment" means the number of graduates minus the number of graduates unavailable for employment.
- "Graduates Unavailable for Employment" means the graduates who, after graduation, die, become incarcerated, are called to active military duty, are international students that leave the United States or do not have a visa allowing employment in the United States, or are continuing their education in an accredited or bureau-approved postsecondary institution.
- "Graduates Employed in the Field" means graduates who beginning within six months after a student completes the applicable educational program are gainfully employed, whose employment has been reported, and for whom the institution has documented verification of employment. For occupations for which the state requires passing an examination, the six months period begins after the announcement of the examination results for the first examination available after a student completes an applicable educational program.
- "Placement Rate Employed in the Field" is calculated by dividing the number of graduates gainfully employed in the field by the number of graduates available for employment.
- "Number of Graduates Taking Exam" is the number of graduates who took the first available exam in the reported calendar year.
- First Available Exam Date" is the date for the first available exam after a student completed a program.
- "Passage Rate" is calculated by dividing the number of graduates who passed the exam by the number of graduates who took the reported licensing exam.
- "Number Who Passed First Available Exam" is the number of graduates who took and passed the first available licensing exam after completing the program.
- "Salary" is as reported by graduate or graduate's employer.
- "No Salary Information Reported" is the number of graduates for whom, after making reasonable attempts, the school was not able to obtain salary information.







SCHOOL PERFORMANCE FACT SHEET CALENDAR YEARS 2018 & 2019

PHARMACY TECHNICIAN - 650 HRS

On-time Completion Rates (Graduation Rates)

Includes data for the two calendar years prior to reporting

Calendar Year	Number of Students Who Began the Program	Students Available for Graduation	Number of On- Time Graduates	On-Time Completion Rate
2018	0	0	0	0
2019	0	0	0	0

Student's Initials:	Date:
Initial only after you	have had sufficient time to read and understand the information.

Job Placement Rates (includes data for the two calendar years prior to reporting)

Calendar Year	Number of Students Who Began Program	Number of Graduates	Graduates Available for Employment	Graduates Employed in the Field	Placement Rate % Employed in the Field
2018	0	0	0	0	0
2019	0	0	0	0	0

You may obtain from the institution a list of the employment positions determined to be in the field for which a student received education and training. Further information on this and the calculation of job placement rates can be addressed to the School Director.

Gainfully Employed Categories (includes data for the two calendar years prior to reporting)

Part-Time vs. Full-Time Employment

Calendar Year	Graduates Employed in the Field 20-29 Hours Per Week	Graduates Employed in the Field at Least 30 Hours Per Week	Total Graduates Employed in the Field
2018	0	0	0
2019	0	0	0

Single Position vs. Concurrent Aggregated Position

Calendar Year	Graduates Employed in the Field in a Single Position	Graduates Employed in the Field in Concurrent Aggregated Positions	Total Graduates Employed in the Field
2018	0	0	0
2019	0	0	0



Self-Employed / Freelance Positions

Calendar Year	Graduates Employed who are Self-Employed or Working Freelance	Total Graduates Employed in the Field
2018	0	0
2019	0	0

Institutional Employment

	Graduates Employed in the Field who are Employed	
	by the Institution, an Employer Owned by the	
	Institution, or an Employer who Shares Ownership	Total Graduates
Calendar Year	with the Institution	Employed in the Field
2018	0	0
2019	0	0

Student's Initia	s: Date:
Initial only after	you have had sufficient time to read and understand the information.

License Examination Passage Rates (includes data for the two calendar years prior to reporting)

Calendar Year	Number of Graduates in Calendar Year	Number of Graduates Taking Exam	Number Who Passed First Available Exam	Number Who Failed First Available Exam	Passage Rate
2018	0	0	0	0	0
2019	0	0	0	0	0

Licensure examination passage data is not available from the state agency administering the examination. We are unable to collect date from 0 graduates.

Student's Initials:	Date:
Initial only after you	have had sufficient time to read and understand the information.

Salary and Wage Information (includes data for the two calendar years prior to reporting)

Annual salary and wages reported for graduates employed in the field

	Graduates	Graduates					No Salary
Calendar	Available for	Employed	\$15,000 -	\$20,001 -	\$25,001 -	\$30,001 -	Information
Year	Employment	in the Field	\$20,000	\$25,000	\$30,000	\$35,000	Reported
2018	0	0	0	0	0	0	0
2019	0	0	0	0	0	0	0

A list of sources used to substantiate salary disclosures is available from the school. More detailed information can be obtained from the Director's Office.

Student's Initials:	Date:		
Initial only after you have had suff	icient time to read	and understand the information.	




Cost of Educational Program

Total charges for the program for students completing on-time in **2019**: **§6600**. Additional charges may be incurred if the program is not completed on time.

Total charges for the program for studer incurred if the program is not completed	, •	s: \$6600. Additional charges may be
Student's Initials: Initial only after you have had sufficien	Date: It time to read and understand	the information.
Students at L. A. Vocational Institute are U.S. Department of Education criteria th programs.	_	t loans. This institution does not meet the participate in federal student aid
Student's Initials: Initial only after you have had sufficien	Date: nt time to read and understand	the information
	placement rates, starting salarie	ntion. Regardless of any information you es, or license exam passage rates, this fact
·	au for Private Postsecondary Ed	not been satisfactorily answered by the ucation at 2535 Capitol Oaks Drive, Suite umber (888) 370-7589 or by fax (916) 263-
Student Name (Print)		_
Student Signature		Date
School Official		



- "Number of Students Who Began the Program" means the number of students who began a program who
 were scheduled to complete the program within 100% of the published program length within the reporting
 calendar year and excludes all students who cancelled during the cancellation period.
- "Students Available for Graduation" is the number of students who began the program minus the number of students who have died, been incarcerated, or been called to active military duty.
- "Number of On-time Graduates" is the number of students who completed the program within 100% of the published program length within the reporting calendar year.
- "On-time Completion Rate" is the number of on-time graduates divided by the number of students available for graduation.
- "150% Graduates" is the number of students who completed the program within 150% of the program length (includes on-time graduates).
- "150% Completion Rate" is the number of students who completed the program in the reported calendar year within 150% of the published program length, including on-time graduates, divided by the number of students available for graduation.
- "Graduates Available for Employment" means the number of graduates minus the number of graduates unavailable for employment.
- "Graduates Unavailable for Employment" means the graduates who, after graduation, die, become incarcerated, are called to active military duty, are international students that leave the United States or do not have a visa allowing employment in the United States, or are continuing their education in an accredited or bureau-approved postsecondary institution.
- "Graduates Employed in the Field" means graduates who beginning within six months after a student completes the applicable educational program are gainfully employed, whose employment has been reported, and for whom the institution has documented verification of employment. For occupations for which the state requires passing an examination, the six months period begins after the announcement of the examination results for the first examination available after a student completes an applicable educational program.
- "Placement Rate Employed in the Field" is calculated by dividing the number of graduates gainfully employed in the field by the number of graduates available for employment.
- "Number of Graduates Taking Exam" is the number of graduates who took the first available exam in the reported calendar year.
- First Available Exam Date" is the date for the first available exam after a student completed a program.
- "Passage Rate" is calculated by dividing the number of graduates who passed the exam by the number of graduates who took the reported licensing exam.
- "Number Who Passed First Available Exam" is the number of graduates who took and passed the first available licensing exam after completing the program.
- "Salary" is as reported by graduate or graduate's employer.
- "No Salary Information Reported" is the number of graduates for whom, after making reasonable attempts, the school was not able to obtain salary information.





SCHOOL PERFORMANCE FACT SHEET CALENDAR YEARS 2018 & 2019

PHLEBOTOMY TECHNICIAN (BASIC) - 28 HOURS

On-time Completion Rates (Graduation Rates)

Includes data for the two calendar years prior to reporting

Calendar Year	Number of Students Who Began the Program	Students Available for Graduation	Number of On- Time Graduates	On-Time Completion Rate
2018	0	0	0	0
2019	0	0	0	0

Student's	Initials	Date:
Initial only	after y	you have had sufficient time to read and understand the information.

Job Placement Rates (includes data for the two calendar years prior to reporting)

Calendar Year	Number of Students Who Began Program	Number of Graduates	Graduates Available for Employment	Graduates Employed in the Field	Placement Rate % Employed in the Field
2018	0	0	0	0	0
2019	0	0	0	0	0

You may obtain from the institution a list of the employment positions determined to be in the field for which a student received education and training. Further information on this and the calculation of job placement rates can be addressed to the School Director.

Gainfully Employed Categories (includes data for the two calendar years prior to reporting) Part-Time vs. Full-Time Employment

Calendar Year	Graduates Employed in the Field 20-29 Hours Per Week	Graduates Employed in the Field at Least 30 Hours Per Week	Total Graduates Employed in the Field
2018	0	0	0
2019	0	0	0

Single Position vs. Concurrent Aggregated Position

Calendar Year	Graduates Employed in the Field in a Single Position	Graduates Employed in the Field in Concurrent Aggregated Positions	Total Graduates Employed in the Field
2018	0	0	0
2019	0	0	0

Updated August 26, 2021



Self-Employed / Freelance Positions

Calendar Year	Graduates Employed who are Self-Employed or Working Freelance	Total Graduates Employed in the Field
2018	0	0
2019	0	0

Institutional Employment

	Graduates Employed in the Field who are Employed	
	by the Institution, an Employer Owned by the	
	Institution, or an Employer who Shares Ownership	Total Graduates
Calendar Year	with the Institution	Employed in the Field
2018	0	0
2019	0	0

Student's	Initials	Date:
Initial only	after y	you have had sufficient time to read and understand the information.

License Examination Passage Rates (includes data for the two calendar years prior to reporting)

Calendar Year	Number of Graduates in Calendar Year	Number of Graduates Taking Exam	Number Who Passed First Available Exam	Number Who Failed First Available Exam	Passage Rate
2018	0	0	0	0	0
2019	0	0	0	0	0

Licensure examination passage data is not available from the state agency administering the examination. We are unable to collect date from 0 graduates.

Student's Initials:	 		Date:		

Initial only after you have had sufficient time to read and understand the information.

Salary and Wage Information (includes data for the two calendar years prior to reporting)

Annual salary and wages reported for graduates employed in the field

Calendar Year	Graduates Available for Employment	Graduates Employed in the Field	\$15,000 - \$20,000	\$20,001 - \$25,000	\$25,001 – \$30,000	\$30,001 - \$35,000	No Salary Information Reported
2018	0	0	0	0	0	0	0
2019	0	0	0	0	0	0	0

A list of sources used to substantiate salary disclosures is available from the school. More detailed information can be obtained from the Director's Office.

Student's Initials: _	Date:
Initial only after you	ave had sufficient time to read and understand the information.



Cost of Educational Program

Total charges for the program for students completing on-time in **2019**: <u>\$675</u>. Additional charges may be incurred if the program is not completed on time.

Total charges for the program for students incurred if the program is not completed o		Additional charges may be
Student's Initials: Initial only after you have had sufficient to	Date:ime to read and understand the infor	mation.
Students at L. A. Vocational Institute are no U.S. Department of Education criteria that programs.	_	
Student's Initials: Initial only after you have had sufficient to	Date:ime to read and understand the infor	mation
This fact sheet is filed with the Bureau for may have relating to completion rates, pla sheet contains the information as calculate	cement rates, starting salaries, or licer	•
Any questions a student may have regarding institution may be directed to the Bureau of 400, Sacramento, CA 95833, www.bppe.c 1897.	for Private Postsecondary Education at	t 2535 Capitol Oaks Drive, Suite
Student Name (Print)		
Student Signature		Date
School Official		Date



- "Number of Students Who Began the Program" means the number of students who began a program who
 were scheduled to complete the program within 100% of the published program length within the reporting
 calendar year and excludes all students who cancelled during the cancellation period.
- "Students Available for Graduation" is the number of students who began the program minus the number of students who have died, been incarcerated, or been called to active military duty.
- "Number of On-time Graduates" is the number of students who completed the program within 100% of the published program length within the reporting calendar year.
- "On-time Completion Rate" is the number of on-time graduates divided by the number of students available for graduation.
- "150% Graduates" is the number of students who completed the program within 150% of the program length (includes on-time graduates).
- "150% Completion Rate" is the number of students who completed the program in the reported calendar year within 150% of the published program length, including on-time graduates, divided by the number of students available for graduation.
- "Graduates Available for Employment" means the number of graduates minus the number of graduates unavailable for employment.
- "Graduates Unavailable for Employment" means the graduates who, after graduation, die, become incarcerated, are called to active military duty, are international students that leave the United States or do not have a visa allowing employment in the United States, or are continuing their education in an accredited or bureau-approved postsecondary institution.
- "Graduates Employed in the Field" means graduates who beginning within six months after a student completes the applicable educational program are gainfully employed, whose employment has been reported, and for whom the institution has documented verification of employment. For occupations for which the state requires passing an examination, the six months period begins after the announcement of the examination results for the first examination available after a student completes an applicable educational program.
- "Placement Rate Employed in the Field" is calculated by dividing the number of graduates gainfully employed in the field by the number of graduates available for employment.
- "Number of Graduates Taking Exam" is the number of graduates who took the first available exam in the reported calendar year.
- First Available Exam Date" is the date for the first available exam after a student completed a program.
- "Passage Rate" is calculated by dividing the number of graduates who passed the exam by the number of graduates who took the reported licensing exam.
- "Number Who Passed First Available Exam" is the number of graduates who took and passed the first available licensing exam after completing the program.
- "Salary" is as reported by graduate or graduate's employer.
- "No Salary Information Reported" is the number of graduates for whom, after making reasonable attempts, the school was not able to obtain salary information.

